

INS.3.6.2 Wide Radius WR Lip Shroud + Conventional Flex Pin

Installation procedure



DISCLAIMER

© MTG, all rights reserved

The brands identified with an asterisk do not belong to METALOGENIA S.A. and this organization refers to them only to identify the destination of its products, without there being any relationship between METALOGENIA S.A. and the legitimate owners of any such brands.

Copy right: It is strictly forbidden for any person not belonging to MTG to distribute all or any part of the material set out in this document unless they are authorized to do so.

Liability: To ensure the correct use and handling of the MTG products without risk, please carefully read the corresponding service instructions set out on the MTG website. MTG will not be held liable for damages, loss, injury, or death arising from incorrect use or failure to heed the provisions of this guide. Similarly, MTG will not be held liable for damages caused due to the faulty installation or handling of its products. MTG likewise declines all liability for recommendations related to the use or handling of MTG products set out in documents not expressly authorized by MTG.

1. SAFETY

The practices described in this manual can be taken as guidelines for operating safely in many conditions and in addition to the safety standards that are current and enforceable in your area or region.

Your safety and the safety of third parties is the result of putting into practice your knowledge of the correct operational procedures.

Attention, when performing the work described in these instructions, always work safely and use the personal protection elements required to minimize or avoid injury. Always wear:



To avoid eye injury, always wear safety goggles or a protective mask when using any equipment, hammer or similar tool. When equipment is under pressure or when objects are struck, chips or other debris can be thrown out. Make sure no one gets hurt by the debris that is fired before applying pressure or hitting an object. Wear eye protection that complies with ANSI Z87.1 and OSHA standards. Also wear hearing protection and gloves.

Lifting a heavy object can cause serious or fatal injury. DO NOT exceed the maximum rated capacity of lifting and positioning devices: Stay away from the area under a suspended load.

Make sure that the chain is not damaged and that the load is always balanced.







V1 10/01/2024

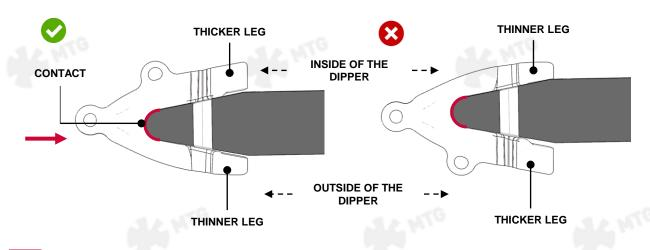
2. LIP SHROUD INSTALLATION

CAUTION: Installation of MTG products may require reconstructive work on the lip, such as welding and grinding, to return it to its original geometry and ensure proper fit and performance.

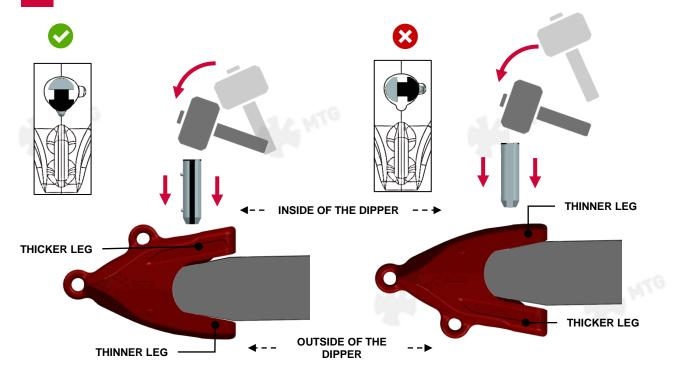


To perform the reconstruction/recalibration of lips, it is mandatory to follow the MTG reparation instructions for rope shovels which describe the proper procedures for recovering the lip geometry by using MTG gauges. Please contact <u>technical.services@mtg.es</u> for further information.

2.1 Mount the lip shroud ensuring contact between the shroud and the curved edge of the lip. The thinner leg must be facing the **outside of the dipper**; the thicker leg must be facing the **inside of the dipper**.



2.2 By means of a heavy hammer (>10 Kg [>25 lb]), strike the pin into the shroud pin's hole.



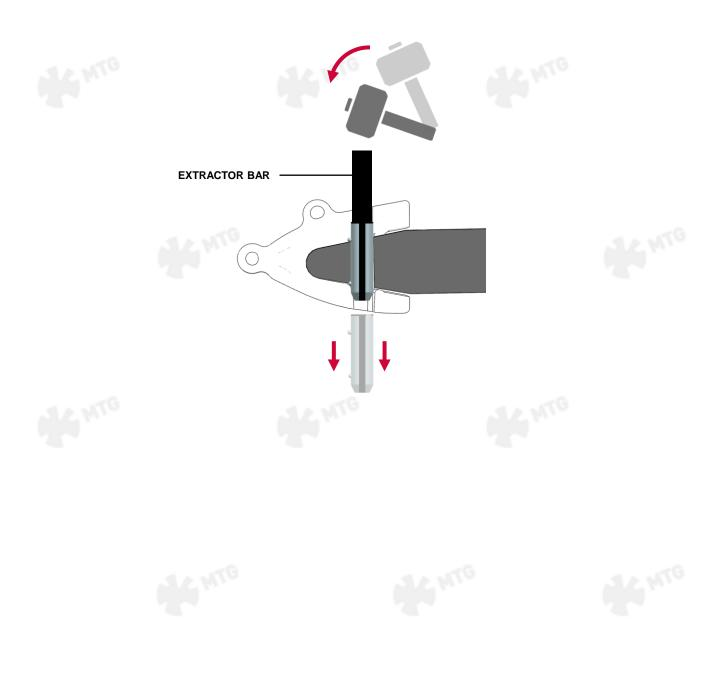


3. LIP SHROUD REMOVAL

3.1 Before proceeding to the extraction of one or more protectors, check that the lifting lug is still safe to use. In case of deformation of the lifting lug, visible signs of wear or non-existence of it, weld a new lifting lug capable of lifting 200 kg (440 lb).



Place an extractor bar on the top surface of the pin and strike it down with a heavy hammer. The pin will be released, causing it to fall out by the other end.





Service Instructions

The latest welding recommendations and assembly / disassembly instructions can be found online: www.mtgcorp.com/manuals

Please contact Technical Services in case of questions: technical.services@mtg.es



MTG HEADQUARTERS Carrer d'Àvila, 45 08005 Barcelona (Spain) (+34) 93 741 70 00

info@mtg.es

MTG NORTH AMERICA

4740 Consulate Plaza Drive Houston, TX 77032 (USA) +1 (281) 872 1500 info@mtgcorp.us

MTG AUSTRALIA

16 – 18 Thorpe Close Welshpool, WA, 6106 (AUS) +61 8 6248 6513 Info.australia@mtg.es